$\frac{1}{2017}$ CHAPMAN UNIVERSITY SNAPSHOT

May 2017

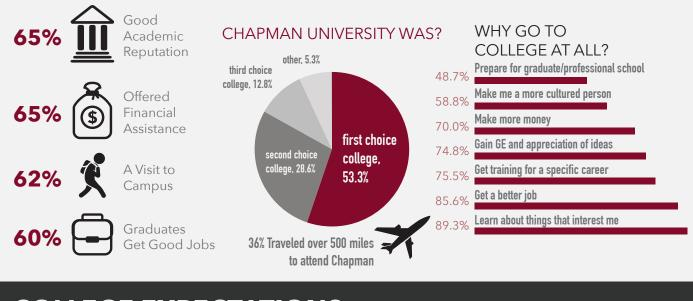
AN INFOGRAPHIC NEWSLETTER OF THE INSTITUTIONAL RESEARCH OFFICE

2016 CIRP FRESHMAN SURVEY

Each year thousands of students across the United States complete the CIRP Freshman Survey. The results in this newsletter profile Chapman University's 2016 first-time, full-time entering students. Over 1,300 freshmen completed the survey during Orientation resulting in an 85% response rate.

REASONS FOR CHOOSING CHAPMAN

Percent reporting "Very Important" reason



COLLEGE EXPECTATIONS Percent reporting "Very Good Chance"

55% Participate in Student Clubs/Groups 49% Study <u>Abroad</u> **50%** Get a Job to Help Pay College Expenses 52% Communicate Regularly with Your Professors

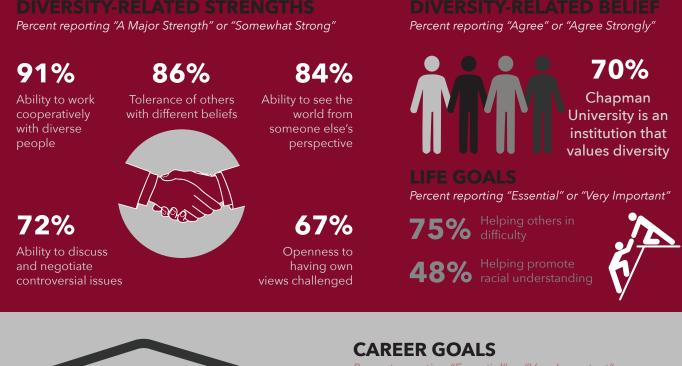
FINANCING COLLEGE

66%

Have Concerns About Their Ability to Finance College 79%

Report Receiving Merit Based Scholarships 80%

Plan to Cover Part of Their 1st Year College Expenses With Aid that Does Not Need to be Paid Back



Prepared by: Chapman's Institutional Research Office http://www.chapman.edu/ciro

97.8%

Came to Chapman with their own laptop

•

94%

Expect to graduate

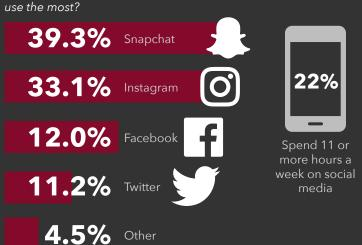
college in 4 years or less

43% Plan to Pursue a Master's Degree 13% Plan to Pursue a Doctorate Degree

8% Plan to Pursue a Medical Degree

TECHNOLOGY

SOCIAL MEDIA Which social media platform do you



Percent reporting "Essential" or "Very Important"

