

# CHAPMAN UNIVERSITY

# SNAPSHOT

April 2016

An Infographic Newsletter of the Institutional Research Office

## 2015 FIRST TIME FRESHMEN

Each year thousands of students across the United States complete the CIRP Freshman Survey. The results in this newsletter profile Chapman University's 2015 first-time, full-time entering students. Over 1,100 freshmen completed the survey during Orientation resulting in an 81% response rate.

# **REASONS FOR CHOOSING CHAPMAN**

Percent reporting "Very Important" reason

**69**%



Good Academic Reputation

**62**%



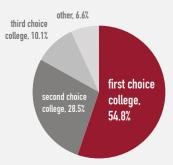
Offered Financial Assistance

61%



Graduates Get Good Jobs

#### CHAPMAN UNIVERSITY WAS?



# WHY GO TO COLLEGE AT ALL?

Prepare for graduate/professional school

Make me a more cultured person

54.3%

Make more money

Gain GE and appreciation of ideas

Get training for a specific career

Get a better job

Qo/ Learn about things that interest me

# FINANCING COLLEGE

66%

Have Concerns About Their Ability to Finance College 76%

Report Receiving Merit Based Scholarships 79%

Plan to Cover Part of Their 1st Year College Expenses With Aid that Does Not Need to be Paid Back

# **COLLEGE EXPECTATIONS**

Percent reporting "Very Good Chance"

60%

58%

Study Abroad


28%

Work on a Professor's Research Project

47%

Get a Job to Help Pay College Expenses

Participate in Student Clubs/Groups



#### SELF-RATING OF COLLEGE SKILLS

(compared to the average person their age)

82.5% Drive to Achieve

77.6% Academic Ability

65.6% Creativity

64.4% Leadership Ability

56.4% Self Confidence (intellectual)

56.4% Writing Ability

42.8% Public Speaking Ability

40.7% Mathematical Ability

### **DIVERSITY-RELATED STRENGTHS**

Percent reporting "A Major Strength" or "Somewhat Strong"

**DIVERSITY-RELATED BELIEFS** 

Percent reporting "Agree Strongly" or "Agree Somewhat"

90%

Ability to work cooperatively with diverse people

69%

Ability to discuss and negotiate controversial issues 85%

Tolerance of others with different beliefs

80%

Ability to see the world from someone else's perspective

65%

Openness to having own views challenged

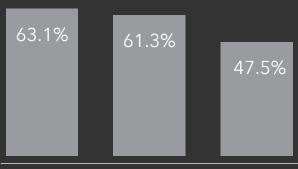
14% Racial discrimination is no longer a major problem in America

79% Colleges should prohibit racist/ sexist speech on campus

91% Same-sex couples should have the right to legal marital status

97% Women should receive the same salary and opportunities for advancement as men

## **CAREER GOALS**



Becoming an authority in my field Obtaining recognition from my colleagues for contributions to my special field

**Becoming successful** my own

#### PERSONAL GOALS

Developing a meaningful philosophy of life

48.2%

Improving my understanding of other countries and cultures

64.9%

Raising a family

72.8%

Helping others who are in difficulty

75.7%

Being well off financially

86.0%

Prepared by: Chapman's Institutional Research Office chapman.edu/chancellor/ciro